

Zac the Rat



Complete each word to rhyme with ran, then say the word. Hint: Use the picture clues to help.

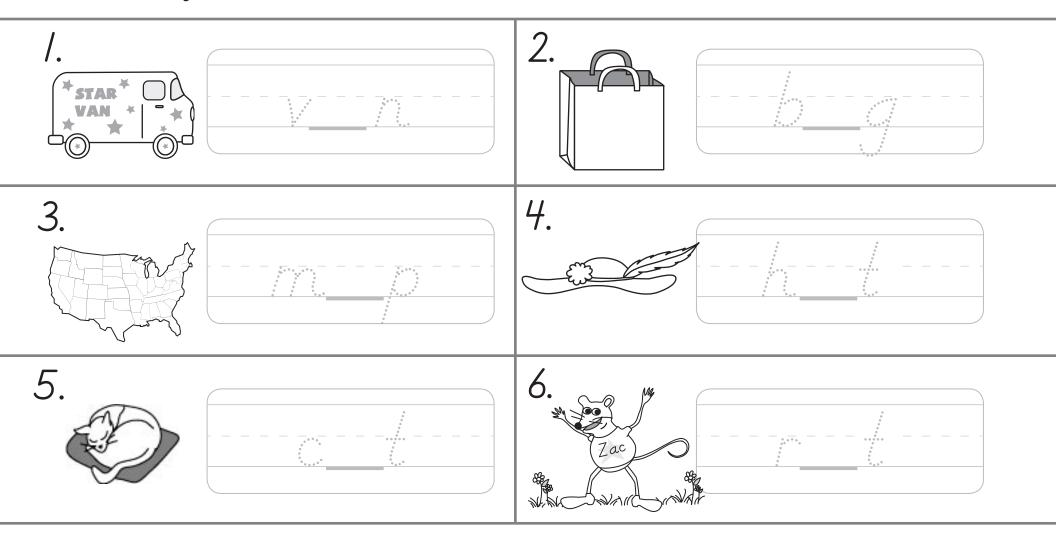


cat





Write the missing short vowel in each word, then say the word.





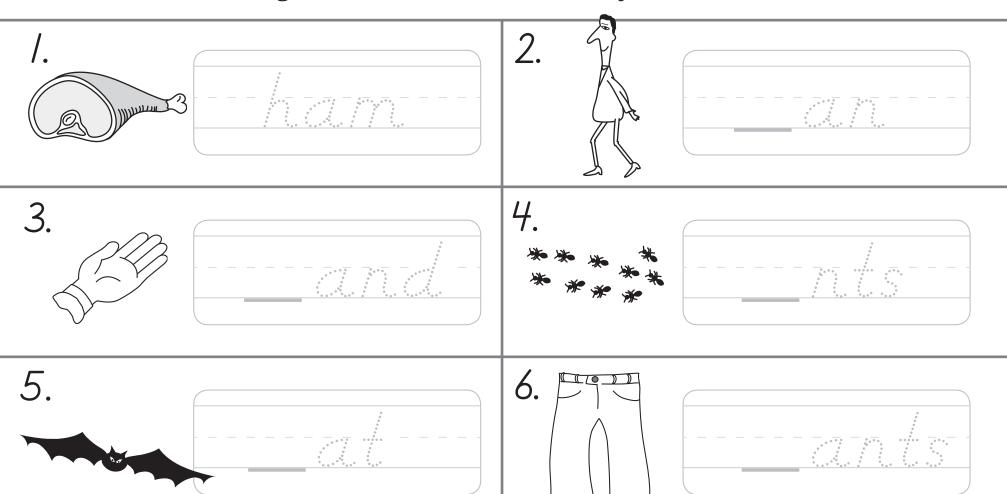
BRAINWORK! Circle the words that rhyme.



Write these words in the correct shapes, then say the words.

man hand bat ants pants ham

Read the words in the Word Bank.
Write the missing letter in each word, then say the word.





Circle the word that best completes the sentence, then write the word in the blank.

1. The rat is

had



2. Zac sat on a

mat pat



3. The

naps.

can cat hat

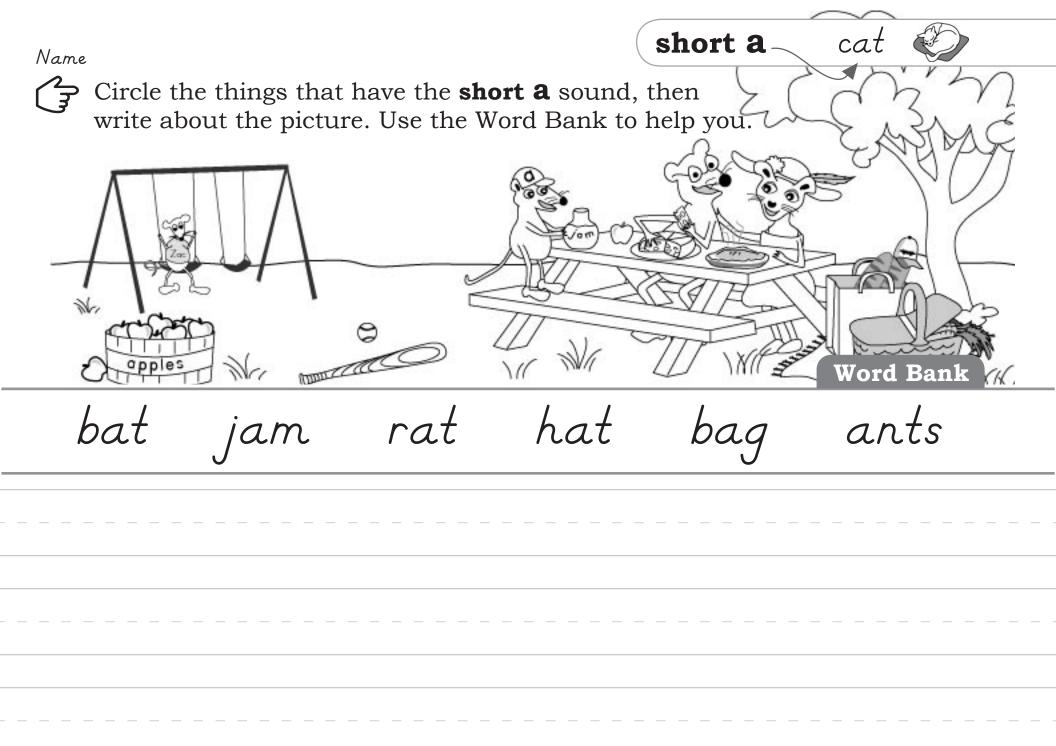


4. The


ran to the jam. an

ants

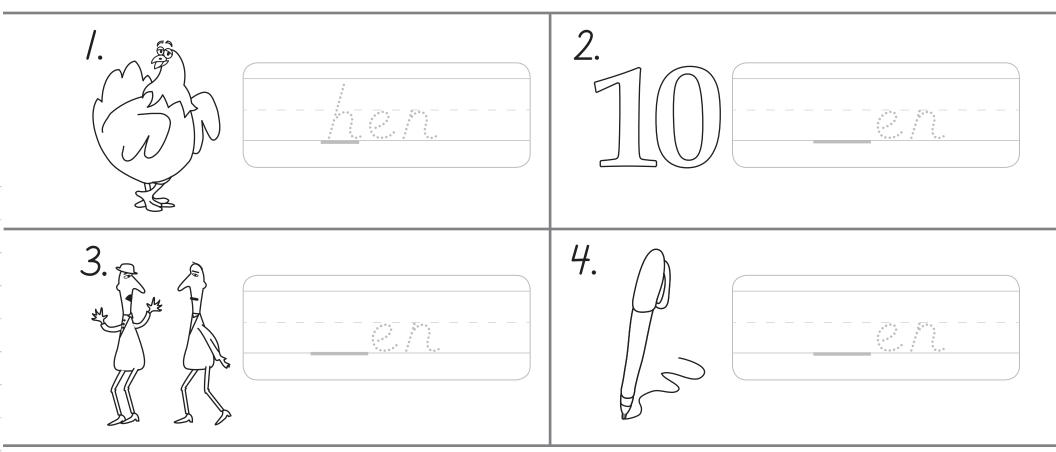


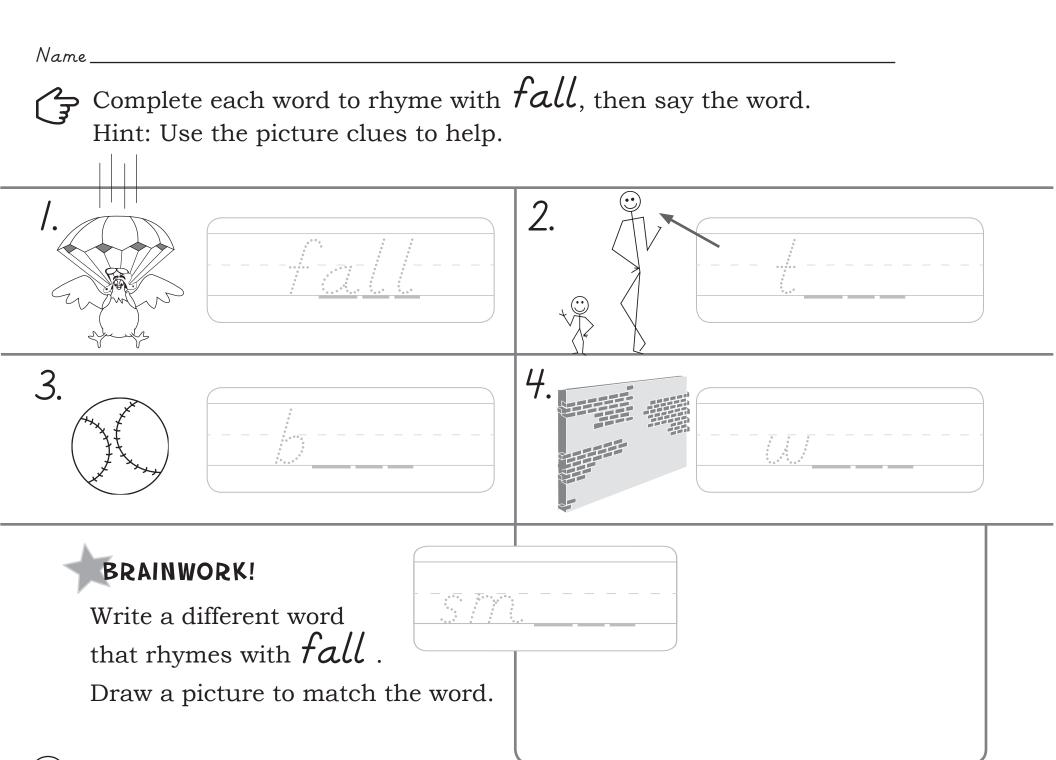


Peg the Hen



Complete each word to rhyme with hen, then say the word. Hint: Use the picture clues to help.



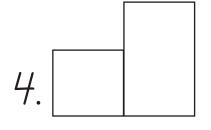




Write these words in the correct shapes, then say the words.

go in of into away





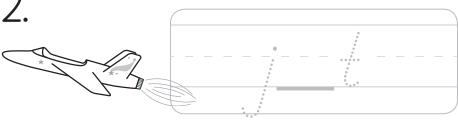
short e

ten



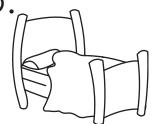
Write the missing short vowel in each word, then say the word.











6.







BRAINWORK! Circle the words that rhyme.





Circle the word that best completes the sentence, then write the word in the blank.

1. The hen has



begs wags



2. She is in a



jet

pet

let



3. She gets



was

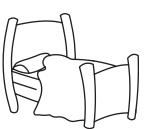
wet

net



4. Ten pets get on the

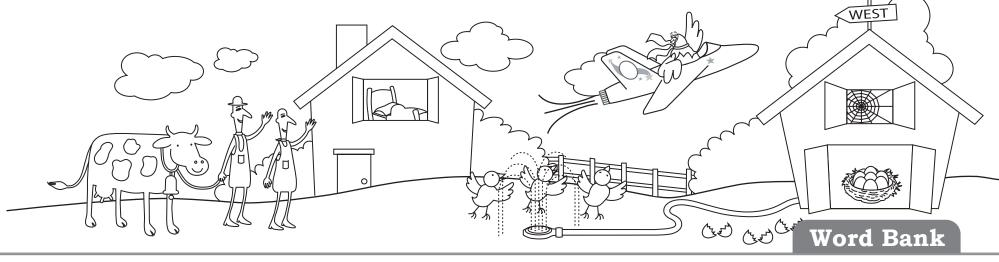








Circle the things that have the **short e** sound, then write about the picture. Use the Word Bank to help you.



men

hen


jet

bed


web

bell

The Big Hit



Complete each word to rhyme with big, then say the word. Hint: Use the picture clues to help.
















(]

In the blanks below, write the words that end with ick, then say the words.

				- 1
_				_
				_

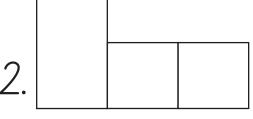
In the blanks below, write the
words that end with ing,
then say the words.



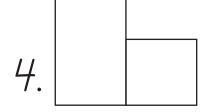



Write these words in the correct shapes, then say the words.









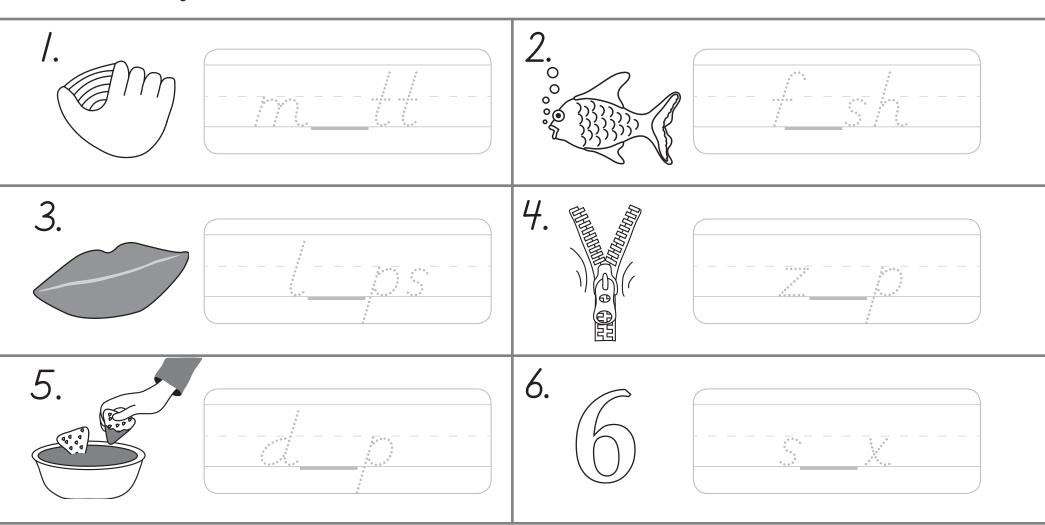








Write the missing short vowel in each word, then say the word.





BRAINWORK! Circle the words that rhyme.



Circle the word that best completes the sentence, then write the word in the blank.

1. She has a pet



fit fish wish



2. The

has a bell.

pig peg



3. He

the ball.

hats fits


hits



4. His hat is



big



- 1. A sentence tells a complete thought.
- 2. All sentences start with a capital letter.
- 3. Telling sentences end with a period.

The cat naps. (






Trace each sentence, then fill in the boxes correctly.

1. The pig has a hat.





2. She has a pet fish.





3. The ball hits the mitt.




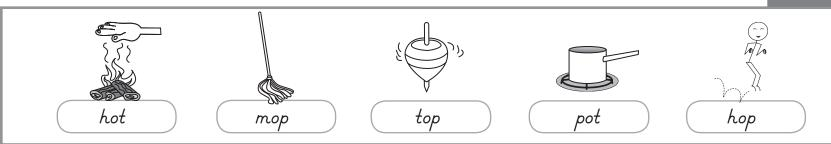


Mox's Shop




Complete each word to rhyme with fog, then say the word. Hint: Use the picture clues to help.





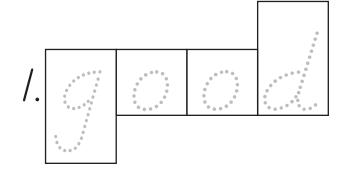
In the blanks below, write the words that end with ot, then say the words.






Write these words in the correct shapes, then say the words.

they good we too

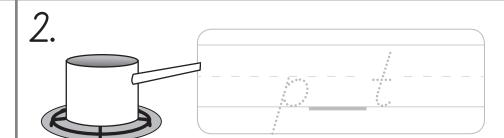








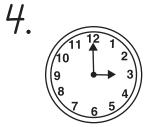
Write the missing short vowel in each word, then say the word.



3.





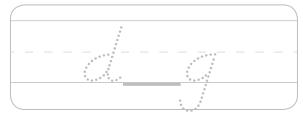




5.









BRAINWORK! Circle the words that rhyme.



Circle the word that best completes the sentence, then write the word in the blank.

1. He drops the

bet fox

box




2. The

is hot.

got pot

pat



3. The fox has a

lock

lick

lot



4. The frog



hops


hot

hats

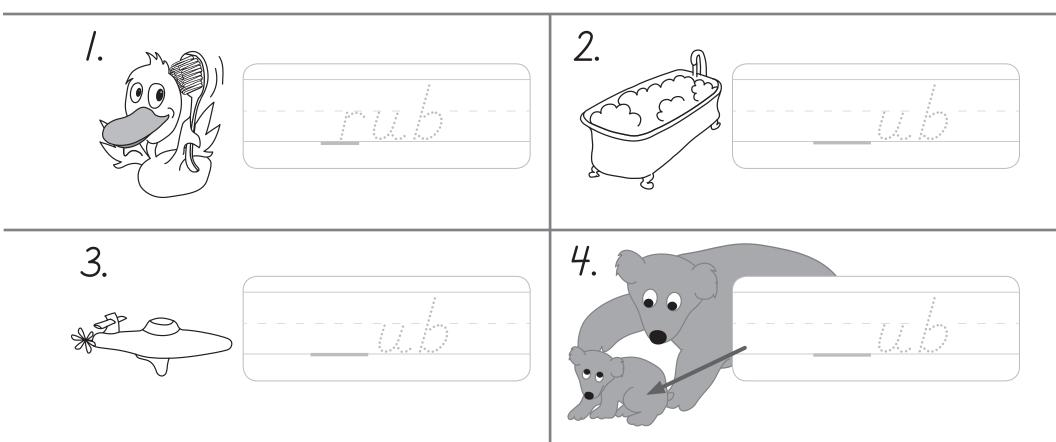


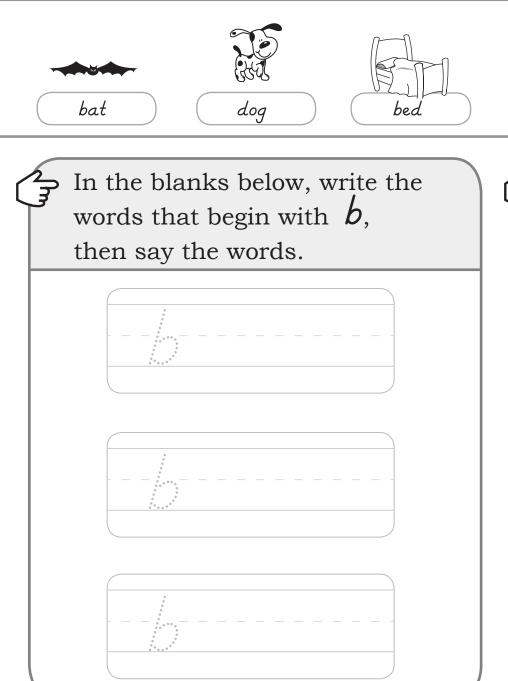
BRAINWORK! Write two or more words from the Word Bank that rhyme.

Gus the Duck

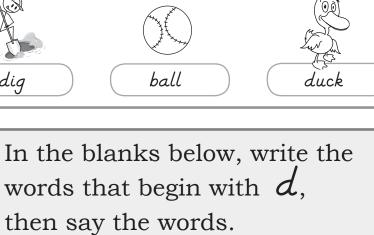



Complete each word to rhyme with rub, then say the word. Hint: Use the picture clues to help.











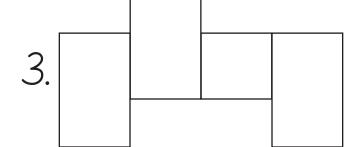


Write these words in the correct shapes, then say the words.

this yes play she my have



2.



4.

5.

6.



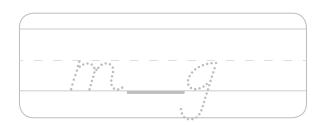




Write the missing short vowel in each word, then say the word.








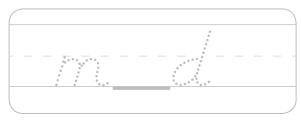


















BRAINWORK! Circle the words that rhyme.



Circle the word that best completes the sentence, then write the word in the blank.

1. The cubs

hog hug rug



2. Mom

the cake.

cots cuts

cats



3. The

picks us up.

bun







4. A


is in the tub.

luck duck












Write two sentences about what you like to do for fun. Use the Word Bank above to help you.

1

BRAINWORK! Circle two words on this page that rhyme.



Jake's Tale



Circle the words that have the **long a** sound, then write each word in the blank to match the picture.

snake whale man

Name		



Circle the word that best completes the sentence, then write the word in the blank.

1. Who will win the




game gate same

2. Please turn the



cage pig page



3. Let's

hands.

bake shake shade

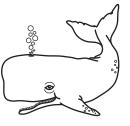


4. A



is in the waves.

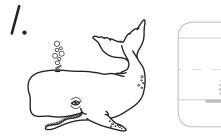
what whale sale







The wh to complete each word to match the picture, then say the word.

















Write your own sentence using one of the wh words above.





Look at the picture, then circle the things that have the **long a** sound. Use the Word Bank below to help you.

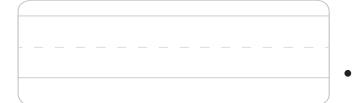
Word Bank				Sale 2 for 50c
cane	cave	gate	lake	plane
	rake	skate	snake	wave



Make silly sentences! There's more than one correct answer. Hint: Use the Word Bank on page 34. Have fun!

1. The dog aran to the





2. Let's paint



3. The monster







Circle the number of your favorite silly sentence, then draw a picture to match the sentence.

Circle the correct question then write the word in the	n word to begin each sentence, blank.	
/.	is dinnertime?	When Why
2.	time is it?	What Who
3.	is honey so sweet?	When Why
4.	is that man?	What Who



Pete's Sheep



Circle the words that have the **long e** sound, then write each word in the blank to match the picture.



tree

feet


bees



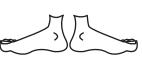






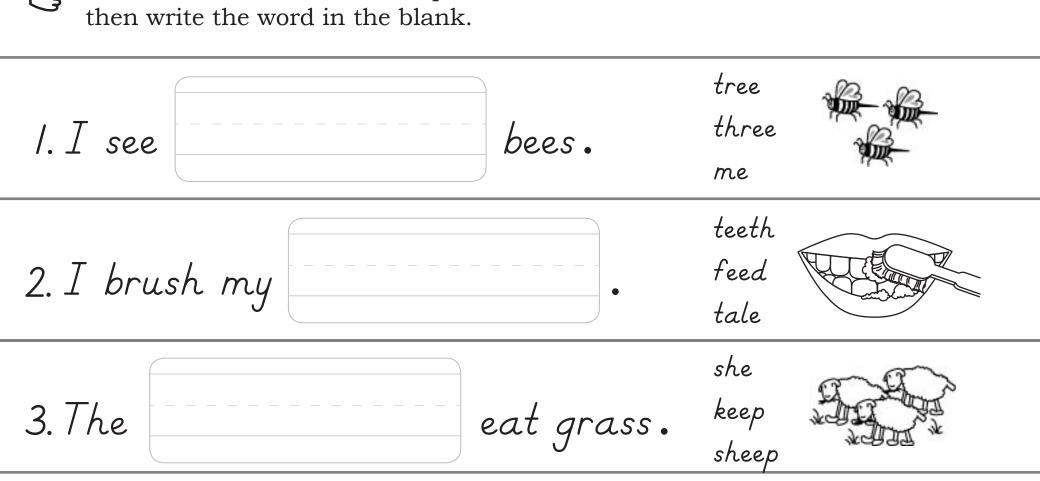








Name	
Circle the word that best completes the sentence,	



4. Zac likes



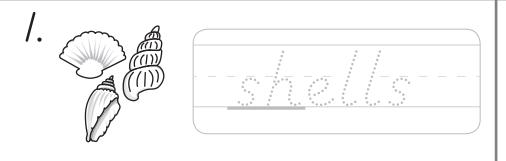
cheek

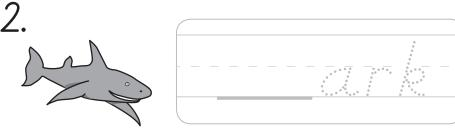
sees




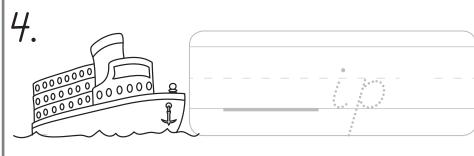


 \Rightarrow Use sh to complete each word to match the picture, then say the word.











Write your own sentence using one of the sh words above.

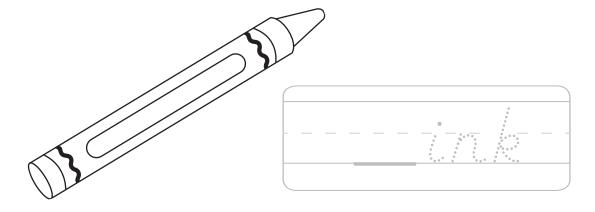


Complete each word to rhyme with *think*, then say the word. Hint: Use the picture clues to help.

 3.
 4.



What color rhymes with Color the crayon to match your answer.

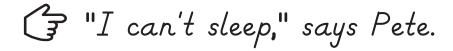




Name

BRAINWORK! Color the pictures that show animals.

Quotation Marks tell us the EXACT words a person is saying.



What do you think Pete's mother will say to him?

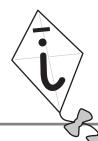
Read each sentence below, then trace over the one you like.

Remember to add quotation marks





Sky Ride



(F

Circle the words that have the **long i** sound, then write each word in the blank to match the picture.

five

tin

slide

hive

smile

pin



2.



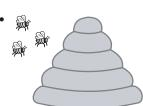


3.





4.



Name		



Circle the word that best completes the sentence, then write the word in the blank.

1. My dog is black and



white with bite



2. A



is in the sky.

kit write kite



3. I ride my



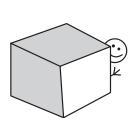
bike bake



4. *I* can

behind the box.

hide side hid







Use **Ch** to complete each word to match the picture, then say the word.





3.

4







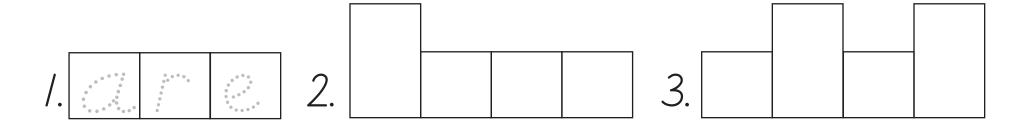
Write your own sentence using one of the ch words above.

Name_____



Write these words in the correct shapes, then say the words.

what down are I guess where





 \hookrightarrow Complete each contraction by adding an apostrophe \circlearrowleft . Write the new contraction in the blank.

1. do not > don't > -don'

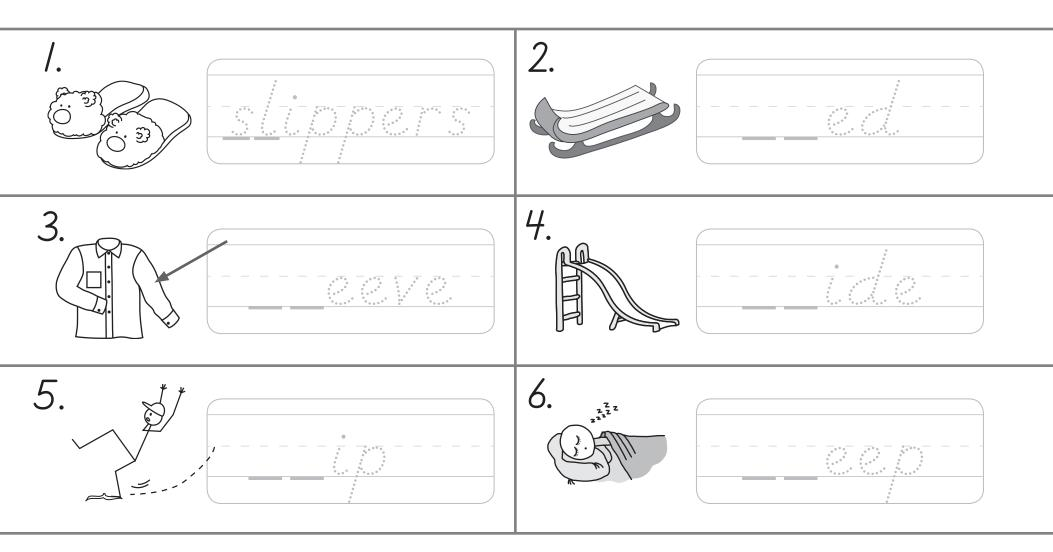
2. did not > didnot>

not > isn't

4. $|can| not > |can^0 t|$



Use \mathfrak{sl} to complete each word to match the picture, then say the word.






BRAINWORK! Circle the words that have the **short i** sound.



Robot and Mr. Mole




Circle the words that have the **long O** sound, then write each word in the blank to match the picture.

home

note hot













/							
-							

Name		

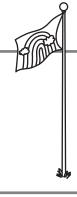


Circle the word that best completes the sentence, then write the word in the blank.





pole roll pale



2. A

is in the hole.

made mile mole



3. She picked a red



goes rose

rise



4. It's time to go



hop home cone





Use th to complete each word to match the picture, then say the word.

 1.
 2.


 3.
 4.



Write your own sentence using one of the th words above.



Look at the picture, then circle the things that have the **long O** sound. Use the Word Bank below to help you.





Make silly sentences! There's more than one correct answer. Hint: Use the Word Bank on page 52. Have fun!



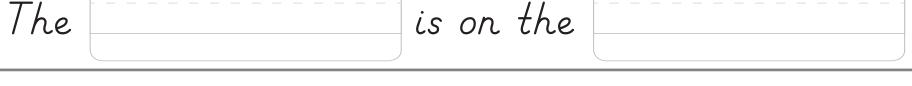
picks the biggest



2. The monkey went up the



3. The




BRAINWORK!

Circle the number of your favorite silly sentence, then draw a picture to match the sentence.

Name	Ask for something nicely. Write a sentence using the word please . Start your sentence with a capital letter and end with a question mark ?.	
	Write a sentence using the words thank you . Start your sentence with a capital letter and end with a period or exclamation mark !	



Buggy



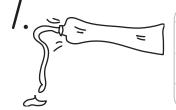
Circle the words that have the **long u** sound, then write each word in the blank to match the picture.

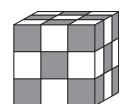
fun

cube

mule

flute.











Name		



Circle the word that best completes the sentence, then write the word in the blank.

1. The glue is in a



tube tape

2. The little doll is



kite cute cot



3. She plays the



fall boot flute



4. The



has a long tail. huge

mule





Complete each contraction by adding an apostrophe . Write the new contraction in the blank.



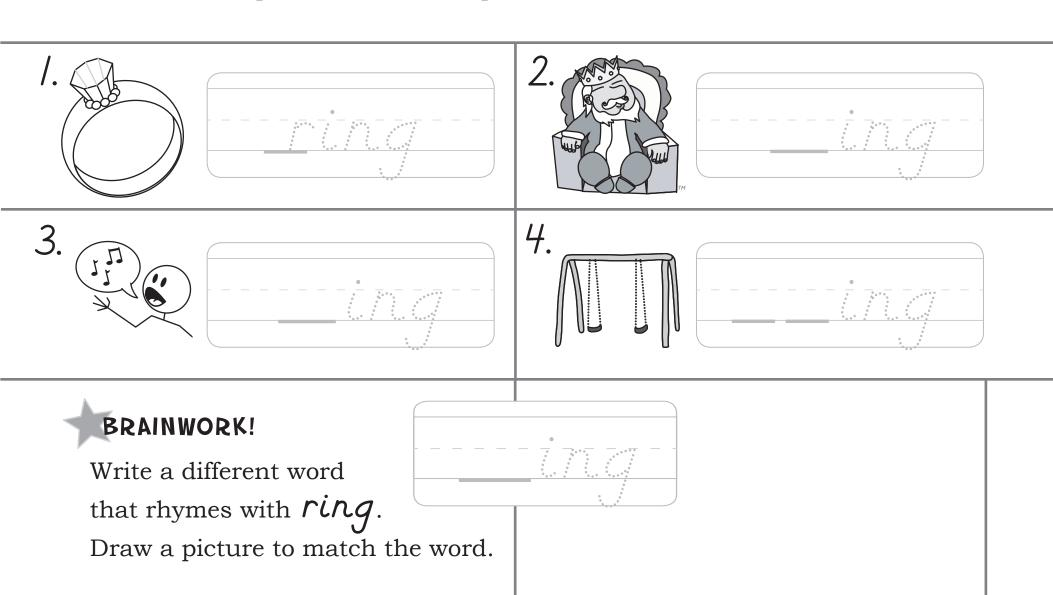




4. we have we ve




Complete each word to rhyme with *ring*, then say the word. Hint: Use the picture clues to help.





Use th or ch to complete each word to match the picture, then say the word.






BRAINWORK! Circle the words that have the **long e** sound.

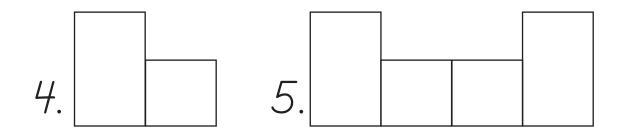
Name _____




Write these words in the correct shapes, then say the words.

me find you live little be









Soap Boat





Use oa to complete each word to match the picture, then say the word.





2.









4.





BRAINWORK! Write the two words from above that rhyme.



and







Circle the word that best completes the sentence, then write the word in the blank.

1. The boat has a big



mail sail sell



2. We

in art class.

pail
pain
paint



3. The

is on the track.

chain tan train

4. The

is wet.



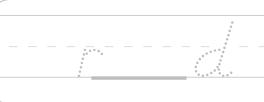





Use each word to match the picture, then say the word.



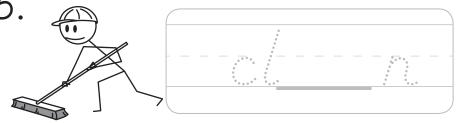




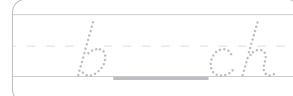















BRAINWORK! Circle the words that are NOT action words.



Look at the picture, then circle the things that have long-vowel sounds. Use the Word Bank below to help you.





Make silly sentences! There's more than one correct answer. Hint: Use the Word Bank on page 64. Have fun!

1. The is on the _____.

2. Let's play with the

3. The girl



sees a big

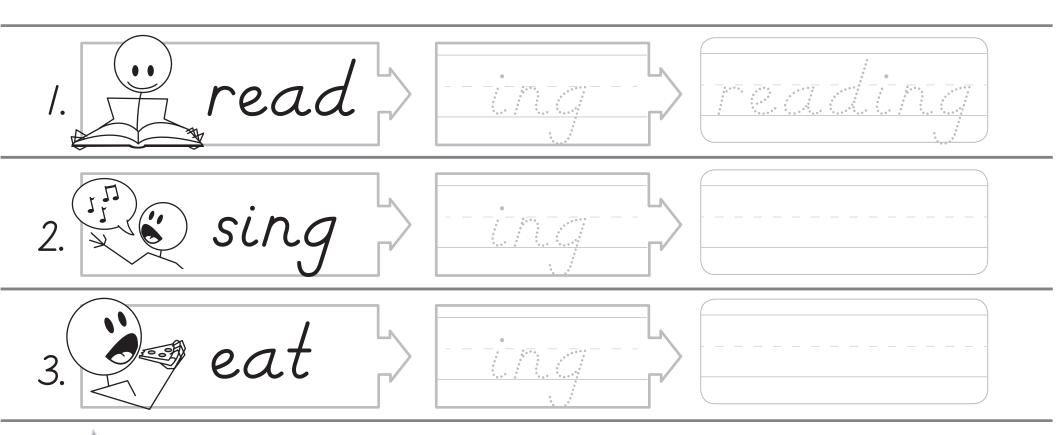


Circle the number of your favorite silly sentence, then draw a picture to match the sentence.

Name



Add ing to each word below, then write the new word.



BRAINWORK!

Circle one of the new *ing* words, then draw a picture of yourself doing what the word says.

Car Race





Use *ar* to complete each word to match the picture, then say the word.

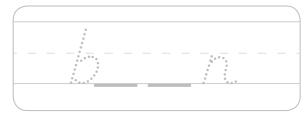




















BRAINWORK! Write the two words from above that rhyme.

-									

and





Write two sentences about a garden. Use the Word Bank above to help you. Sometimes **C** makes the **hard C** sound.

hard C cake



Sometimes **C** makes the **soft C** sound.

soft C

cent



Trace each word and say it out loud, then circle the picture if you hear the **soft c** sound.

1. J.	2.	3.	4.
5.	6.	7. – – – – – – – – – – – – – – – – – – –	8.





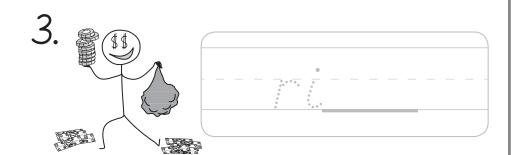
) Use ch to complete each word to match the picture, then say the word.





















Write your own sentence using one of the words above.



Use st to complete each word to match the picture, then say the word.





BRAINWORK! Circle the words that have the short e sound.



Circle the word that is the **opposite** of what the picture shows, then write the word on the line.

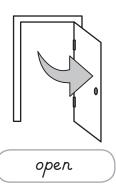
2. pretty sad out beside nice happy stop

3.



light soft play

4.



close

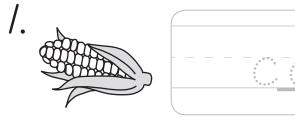
begin front

My Horse Glory






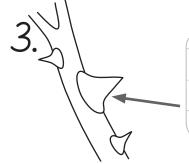
Use *OF* to complete each word to match the picture, then say the word.

















1

BRAINWORK! Write the two words from above that rhyme.

ŀ									

and

Word Bank

























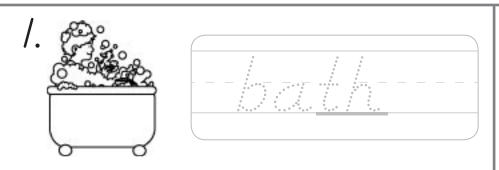



Write two sentences about sports you like. Use the Word Bank above to help you.

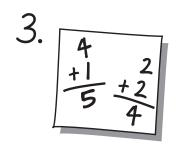




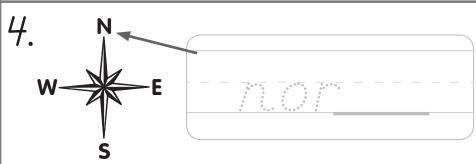
Use th to complete each word to match the picture, then say the word.











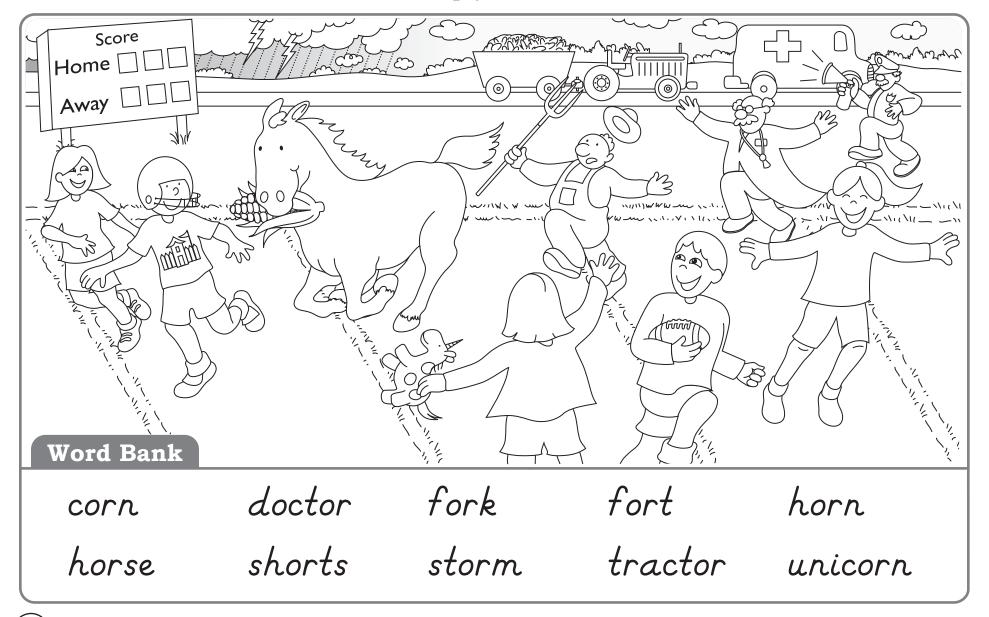


Write your own sentence using one of the words above.





Look at the picture, then circle the things that have the sound. Use the Word Bank below to help you.





Make silly sentences! There's more than one correct answer. Hint: Use the Word Bank on page 76. Have fun!

1. The farmer



chases the



2. The

has the

						+
						-

3. She



sees a big



Circle the number of your favorite silly sentence, then draw a picture to match the sentence.

Name _____



Combine two words to make a new, compound word. Write the new word in the blank and, if possible, draw a picture of it.

Surfer Girl





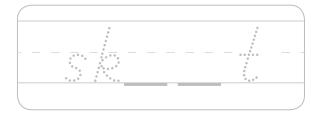
Use $i\Gamma$ to complete each word to match the picture, then say the word.





2.





3.



4.



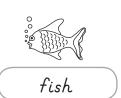
BRAINWORK! Write the two words from above that rhyme.

(
ŀ									
ŀ									_

and

Word Bank











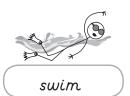

















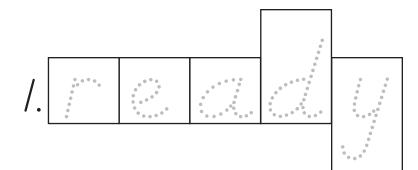


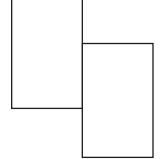
Write two sentences about the beach. Use the Word Bank above to help you.



Write these words in the correct shapes, then say the words.

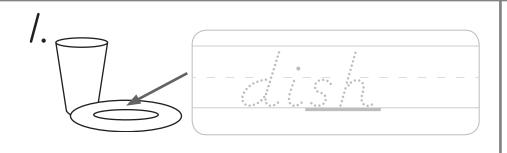
way come

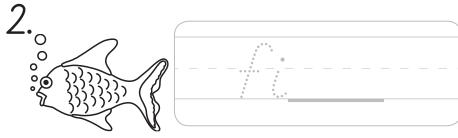


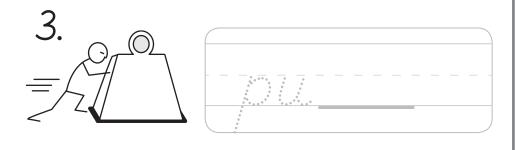


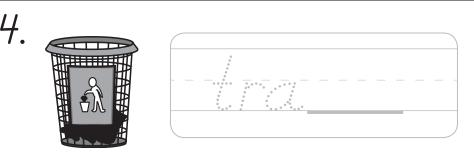


੍ਰੇ Use sh to complete each word to match the picture, then say the word.







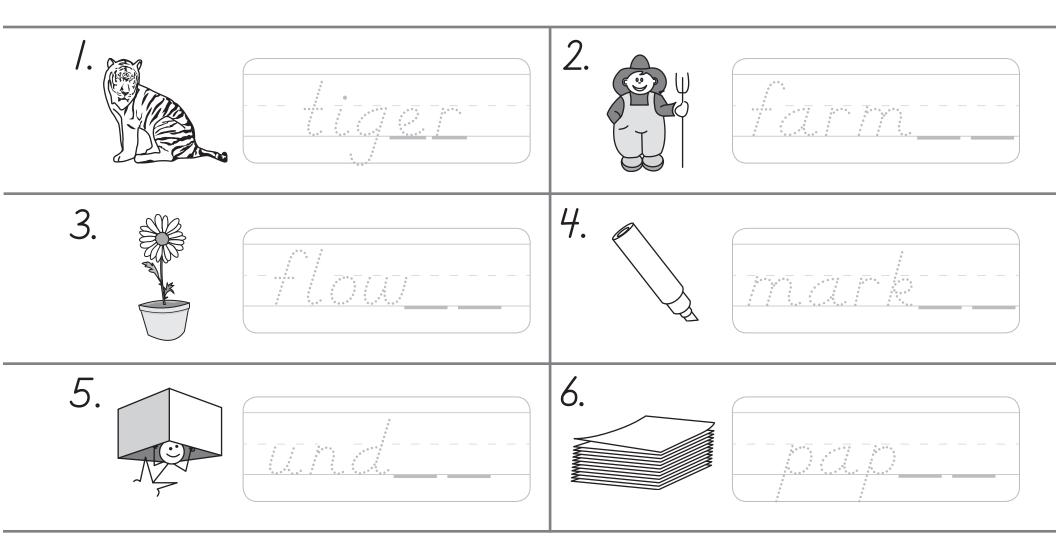




Write your own sentence using one of the words above.



Use **er** to complete each word to match the picture, then say the word.

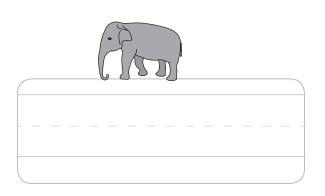






BRAINWORK! Circle the pictures that show living things.



Label these objects big, bigger, and biggest.

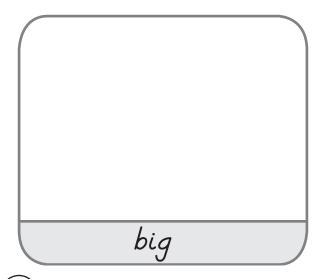


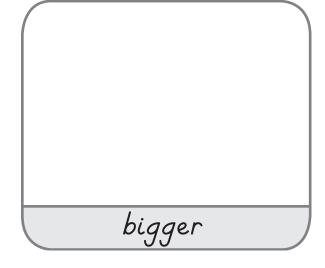







Draw your own objects to match the words below.







My Family






Read each word out loud.

Color the word RED if the *y* sounds like **long i**.

Color the word BLUE if the \mathcal{Y} sounds like **long e**.

1. MY	2. Liny	3. Silly
4. Very	5. baby	6. why
7. family	8. Lry	9. daddy

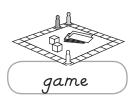


























Write two sentences about your birthday party. Use the Word Bank above to help you.



Combine two words to make a new, compound word. Write the new word in the blank and, if possible, draw a picture of it.

hot

any













thing

out




with

) =





Look at the picture, then circle the things that end with the letter y. Use the Word Bank below to help you.





Make silly sentences! There's more than one correct answer. Hint: Use the Word Bank on page 88. Have fun!

1. I see a on the

2. The has a

3. The book is about a

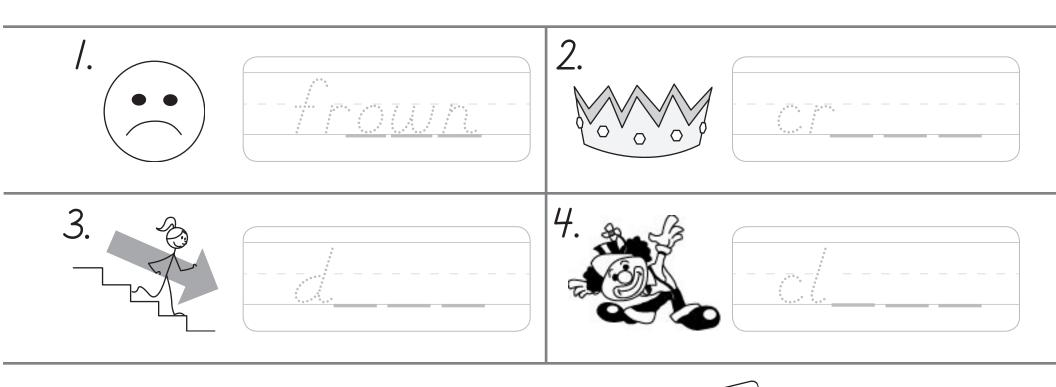
BRAINWORK!

Circle the number of your favorite silly sentence, then draw a picture to match the sentence.

Draw a picture of your family. Write a story about your family by completing the sentences below.	
The people in my family are	
Some things we like to do together ar	·e

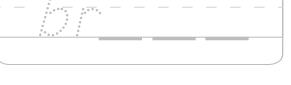


Complete each word to rhyme with frown, then say the word. Hint: Use the picture clues to help.

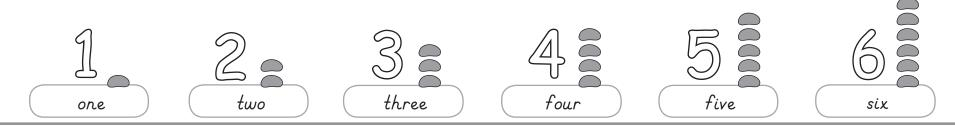


BRAINWORK!

What color rhymes with *frown?*Color the crayon to match your answer.

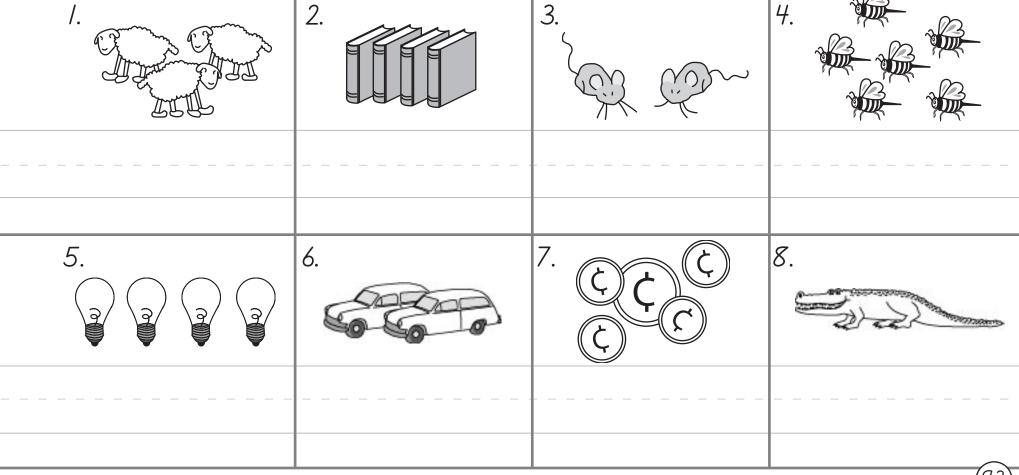


Name				
F	Circle the word that is then write the word on		of what the picture shows,	
<i>1.</i>	push	from pull into	2. under	over fast late
3.	hot	yes fire cold	4. girl	dog boy out






Count the items in each picture, then write the correct **Number Word** in the blank.



Name.

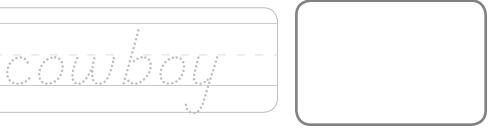


Combine two words to make a new, compound word. Write the new word in the blank and, if possible, draw a picture of it.

















some

one



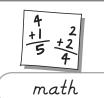
her

self




























Write about what you have done in school this year. Use the Word Bank above to help you.

